



Job Name:	Date:
Location:	

R32

Indoor Unit: ASUH18KZAS

Outdoor Unit: AOUH18KZAH1











7 Year Compressor, 5 Year Parts out-of-the-box Warranty.



10 Year Compressor, 10 Year Parts Warranty when registered within 60 days of installation in a residence.



12 Year Compressor, 12 Year Parts Warranty when registered within 60 days of installation in a residence and installed by a Fujitsu Elite contractor.

FEATURES

INDOOR UNIT:

- Compact wall-mounted indoor unit providing superior comfort.
- Indoor unit with ProCore[™] (High Corrosion Resistant Copper) coils for long-lasting protection against corrosion
- Whisper-quiet operation with sound levels as low as 30dB
- Multiple fan speed options: Auto, High, Med-High, Med, Med-Low, Low, and Quiet.
- Special Operation modes available:
 - Economy Mode / Energy Saving Mode / Powerful Mode / Minimum Heat Mode / Automatic defrosting operation / Auto-restart function
- Enhanced controls platform for seamless, intuitive operation:
 - Backlit wireless remote controller included with the indoor unit
 - Built-in Wi-Fi connectivity for remote monitoring & control via the Airstage Mobile App
 - Occupancy sensor for enhanced energy savings
 - Extended connectivity with support for third-party interface options
 - Compatible with BACnet and Modbus protocols for seamless integration with building management and Home Automation Systems
- Advanced scheduling and timer options offer greater control over unit operation:
 - Weekly Timer / 24-hr Timer / Sleep Function
- Dual-action Filtration: Apple-Catechin Filter & Ion Deodorizing Filter
- Additional premium features include, but are not limited to:
 - Built-in external input and output for interlocking systems with 3rd party devices (Ex: Fire Alarm, Door Switch, Humidifier, Aux. Heat & more)
 - Multiple Auxiliary Heat logic for optimized heating performance
 - Service monitoring functionality via compatible accessories (UTY-RVRU & UTY-RNRUZseries)

OUTDOOR UNIT:

- Low GWP R-32 systems for reduced environmental impact
- INVERTER-driven compressor that offers superior performance, comfort, and energy savings
- Base pan heater designed for the extreme cold climate region
- Compact outdoor unit with extended line set lengths up to 98ft (30m)
- Up to 20% higher rated heating capacity than nominal capacity
 - 21600 Btu/h Rated Heating Capacity for 18000 Btu/h system
 - Up to 27% higher heating capacity @ -5°F
- Low-noise outdoor unit operation mode
- Hydro Fin-coated heat exchanger for improved corrosion resistance and coil durability









Due to continuous product improvements, specifications are subject to change without notice. Please log in to the Fujitsu Portal for the most up-to-date documentation https://connect.fujitsugeneral.com Version: 20250409A





SPECIFICATIONS:

Indoor Unit						ASUH18KZAS
Outdoor Unit					AOUH18KZAH1	
System Name						18KZAH1
AHRI Number						215647921
SEER?					25.5	
EER2		Cooling		Btu/hW	14	
HSPF 2 (IV) / HSPI	2 (V)	Heating				12.5 / 10.1
COP2					kW/kW	4.36
Outdoor Operation	Range		Cooling		°F (°C)	14 to 122 (-10 to 50)
Outdoor Operation Name		Heating			1 (c)	-15 to 75 (-26 to 24)
		Cooling		Rated		18000
			1	Min.—Max.		7,000—26,200
			47°FDB (Outdoor temp.)	Rated		21600
Indoor Capaci	ty		, , , , ,	Min.—Max. Rated	Btu/h	8,000—31,800 13600
		Heating	17°FDB (Outdoor temp.)*1	Max.		27200
				Rated		24800
			5°FDB (Outdoor temp.)*2	Max.		25400
			Liquid	IVIUX.		Ø3/8 (Ø9.52)
	Size		Gas		in (mm)	Ø5/8 (Ø15.88)
			Method			FLARE
Outdoor Connection pipe		Pre-cha	rge length			66 (20)
			length			16 (5)
			length		ft (m)	164 (50)
		Max. heig	ht difference			98 (30)
)		Net			13-3/8 × 45-1/4 × 11 (340 × 1,150 × 280)
Indoor Dimensions (H	× W × D)		Gross		in (mm)	15-15/16 × 50 × 17-11/16 (405 × 1,270 × 450)
		Net			11 (1)	36 (16.5)
Indoor Weigh	t		Gross		lb (kg)	49 (22.0)
Outdoor Dimensions (I	W D)		Net		in (mm)	31 × 37 × 12-5/8 (788 × 940 × 320)
Outdoor Dimensions (F	× vv × D)		Gross		in (mm)	38-1/16 × 40-7/16 × 17-1/2 (966 × 1,027 × 445)
Outdoor Weig	n+	Net		lb (kg)	117 (53)	
Outdoor Weig			Gross		ib (kg)	134 (61)
				High		624 (1,060)
				Med—High		571 (970)
			Cooling	Med		518 (880)
		Cooming		Med—Low		471 (800)
				Low		430 (730)
	Airflow rate			Quiet	CFM (m ³ /h)	371 (630)
Indoor Fan				High		677 (1,150)
				Med—High		583 (990)
			Heating	Med		518 (880)
				Med—Low		471 (800) 420 (720)
				Low Quiet		430 (730) 371 (630)
			Type × Qty	Quiet		CROSSFLOW FAN × 1
		Moto	r output		W	78
		ivioto	Cooling			1,666 (2,830)
	Airflow rate			CFM (m ³ /h)	1,725 (2,930)	
Outdoor Fan			Heating Type × Qty			PROPELLER FAN × 1
		Motor output			W	100
	1	5		High		44
			Med—High	d—High	42	
			Med		39	
		Cooling		Med—Low		36
Indoor Sound Pressure Level ⁻⁴				Low		33
			Quiet	dB (A)	30	
		Heating			High	46
					Med—High	42
					Med	38
					Med—Low	36
					Low	34
		Quiet			30	
Outdoor Sound Pressure Level*4		Cooling			47	
	II C LEVEI	Heating			50	

Version: 20250409A -2 of 6





SPECIFICATIONS:

Outdoor Refrigerant		Туре			R32
		Charma		lb oz	3 lb 12 oz
		Charge		g	1700
ALES ACLUS			oz/ft	0.43	
Additional Charge Calculation				g/m	40
Outdoor Refrigerant Oil		Туре			RMM68AF
		Amount		in ³ (cm ³)	48.8 (800)
Indoor Moisture removal				pints/h (L/h)	7.6 (3.6)
Indoor Drain hose Material Tip Diameter				POLYPROPYLENE + HIGH-DENSITY POLYETHYLENE	
		Tip Diameter		in (mm)	Ø17/32 (Ø13.8) (I.D.), Ø19/32 to 21/32 (Ø15.0 to 16.8) (O.D.)
		Cooling		°F (°C)	64 to 90 (18 to 32)
Indoor Operation	range			%RH	80 or less
		Heating		°F (°C)	86 or less (30 or less)
		Power Supply			208/230 V~ 60 Hz
Available Voltage Range					187—253
		Voltage		V	208/230
System power su	ıpply	Frequency		Hz	60
, , ,,,		Available voltage range		V	187—253
Indoor Current		Cooling	Rated		5.9
mador Current		Heating	Rateu		6.5
Maximum Operating Current*3		Cooling		15.4	
		Heating	A	15.9	
Outdoor Starting Current				6.5	
MCA*5					19.4
Wiring spec.*6		MAX. CKT. BKR*7			20
		Carlina.	Rated		1.29
		Cooling		İ	0.40—2.45
		(T)TDD (O			1.45
		47°FDB (Outdoor temp.)	Min.—Max.	kW	0.43—2.90
Indoor Input Power		ating 17°FDB (Outdoor temp.)*1	Rated	KVV	1.2
	Heating		Max.		3.47
		5°FDB (Outdoor temp.)*2	Rated		3.5
			Max.		3.69
Indoor Power Factor		•	%	95.1	
indoor Power Factor			70	97	
	+	Energy Star	-		ES, ESCC, ESME

NOTES:

- Cooling: Indoor temperature of 80°F (26.67°CDB)/67°FWB (19.44°CWB), and outdoor temperature of 95°FDB (35°CDB)/75°FWB (23.9°CWB).

 17°FDB (Outdoor temp.),

 *1: Heating (17°F): Indoor temperature of 70°FDB (21.11°CDB)/60°FWB (15.56°CWB), and outdoor temperature of 47°FDB (3.33°CDB)/15°FWB (-9.44°CWB).

 5°FDB (Outdoor temp.),

 *1: Heating (5°F): Indoor temperature of 70°FDB (21.11°CDB)/60°FWB (15.56°CWB), and outdoor temperature of 5°FDB (-15.0°CDB)/4FWB (-15.56°CWB).
 - - Test conditions are based on AHRI 210/240 2023.
- *4:
- Indoor Sound Pressure Level. Measured values in manufacturer's anechoic chamber.
 Outdoor Sound Pressure Level Because of the surrounding sound environment, the sound levels measured in actual installation conditions might be higher than the specified values here.
- - The total current of indoor unit and outdoor unit.
 - MCA *5: Minimum Circuit Ampacity (Calculation based on UL60335-2-40)
 - wiring spec. *6: Selected sample based on Japan Electrotechnical Standards and Codes Committee E0005.

 As the regulations of wire size and circuit breaker differ in each country or region, select appropriate devices complied to the regional standard.

MAX. CKT. BKR - *7: Maximum Circuit Breaker

System continues to operate below rated outdoor operation temperature range, subject to varying conditions. System has no low temperature cut out. Capacity is not tested outside of the rated temperature range.

Version: 20250409A -3 of 6-





ACCESSORIES:

Model Number	Description
UTY-RVRU*1	KAGAMI - Touch Panel Wired Controller
UTY-RNRUZ5*1	Touch Panel Wired Remote Controller
UTY-RHRY*1	Simple Wired Remote (Without Mode Function) - Hospitality
UTY-RSRY*1	Simple Wired Remote (With Mode Function)
UTY-TWRXZ2	Communication Kit - Wall Mount
FJ-AC-WIFI-1	Intesis Wi-Fi Device: Wired Module
FJ-IR-WIFI-1NA	Intesis IR Wireless AC Cloud Control Interface (Intesis Home app)
BM101WA	Cielo Breez MAX IR Controller w/ WiFi (Black)
BM102WA	Cielo Breez MAX IR Controller w/ WiFi (White)
UTY-VMSX	Modbus Converter
UTY-VTGX*1	Network Converter - Convert H-Series Comm. Protocol to V/J-Series Comm.
FJ-AC-485-1	Intesis - BACnet MSTP & Modbus RTU Gateway
UTY-TERX*1	External Switch Controller
UTY-TTRXZ1*1, 2	24V Thermostat Interface
TTRXZ1-KIT*1, 2	24V Thermostat Interface Kit (UTY-TTRXZ1, UTY-WIFi Plug & 24V Transformer)
UTY-XCSXZ2	External input and output PCB
UTY-XWZX	External Wire Kit
UTY-XWZXZ5	External Connect Kit
UTY-DSGYZ2*3	Airstage Edge Controller

NOTES

Version: 20250409A -4 of 6-

^{*1 –} Requires Communication kit UTY-TWRXZ2 to connect this device to IDU.

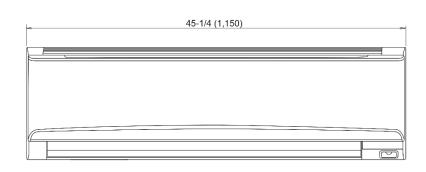
^{*2 –} This device may not be used with any other type of controls (central controller, wire/wireless RC, WiFi adapter, BMS interface).

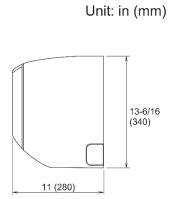
 $^{^{\}star 3}\,\hbox{--Connection to AIRSTAGE Cloud requires a compatible AIRSTAGE Mobile adapter connected to the IDU.}$

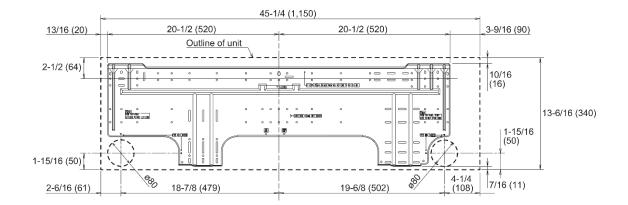




INDOOR UNIT DIMENSIONS:





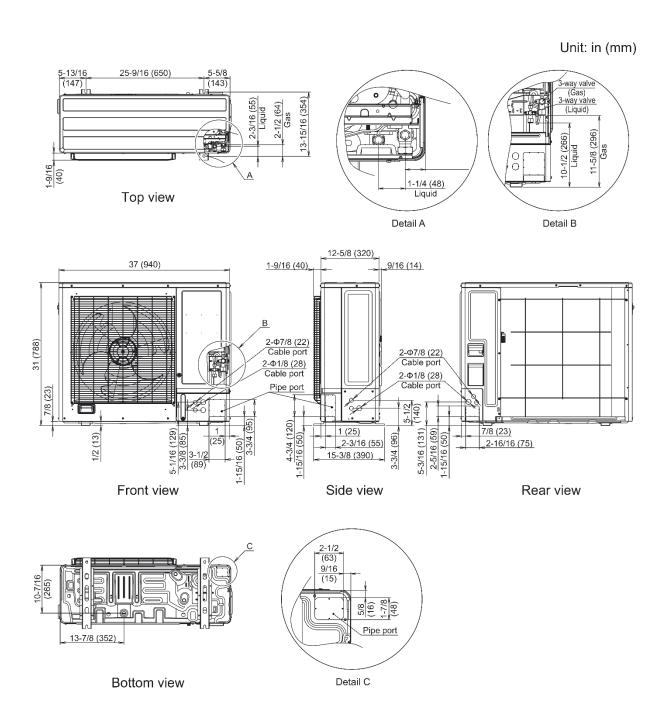


Version: 20250409A -5 of 6-





OUTDOOR UNIT DIMENSIONS:



The Fujitsu logo is a worldwide trademark of Fujitsu General Limited. The Airstage logo and name is a worldwide trademark of Fujitsu General Limited and is a registered trademark in Japan, the USA and other countries or areas. Copyright 2025 Fujitsu General America, Inc. Fujitsu's products are subject to continuous improvements. Fujitsu reserves the right to modify product design, specifications and information in this brochure without notice and without incurring any obligations.

Version: 20250409A -6 c