

SUBMITTAL 09LZBH1

AIRSTAGE

Inverter Driven Heat Pump

9,000 BTU Single Zone High SEER Wall Mounted

Job Name		
Location	Date	
Engineer	Approval	
Submitted To	Construction	
Submitted By	Unit No	
Reference	Drawing No	

PRODUCT FEATURES

Auto Changeover Weekly & 24 hr. Timer Auto Louver: 4 Way Minimum Heat Mode Wireless Remote control Auto Restart Economy Mode Energy Saving Program(ESP) Outdoor Unit Low Noise Schedule





MODEL NUMBERS	;				
Indoor Unit			ASUG09LZBS		
Outdoor Unit			AOUG09LZAH1		
System			09LZBH1		
EFFICIENCIES					
SEER			33.1		
SEER 2			33.1		
EER			18		
EER 2			18		
HSPF			14		
HSPF 2			13.3		
COP	kW/kW		5.34		
COP	Btu/hW		18.2		
COP2	kW/kW		5.34		
COP2	Btu/hW	18.2			
OUTDOOR TEMPE	RATURE OPERATIO	N RANGE			
Cooling	°F(°C)		14 to 115 (-10 to 46)		
Heating	Γ(C)		-15 to 75 (-26 to 24)		
CAPACITIES					
Cooling	Rated		9000		
Cooming	Min May	1	2 100 12 000		

Btu/h

Min.–Max.

Min.-Max.

in (mm)

ft (m)

in (mm)

lb (kg)

in (mm)

Rated

Heating

Liquid

Gas

LINESET REQUIREMENTS
Connection Method

Pre-charge length

Minimum Length

Max. height difference

INDOOR DIMENSIONS & WEIGHT

OUTDOOR DIMENSIONS & WEIGHT

Max. length

Net (H × W × D)

Net Weight

Gross Weight

Net (H x W x D)

Gross (H x W x D) Net Weight

Effective Date:

Gross (H × W × D)

Warranty Information



7 Year Compressor, 5 Year Parts out-of-the-box Warranty



10 Year Compressor, 10 Year Parts Warranty when registered within 60 days of installation in a residence



12 Year Compressor, 12 Year Parts Warranty when registered within 60 days of installation in a residence, and installed by a Fujitsu Elite contractor

ACCESSORIES	
UTY-RNRUZ*	Wired Remote Controller
UTY-RSRY	Simple Remote Controller
UTY-RHRY	Simple Remote Controller
UTY-XWZXZ5	External Connect Kit
UTY-XCSXZ2	External Input and Output PCB
UTY-TWRXZ2	Communication Kit
UTY-TFSXF1	Wireless LAN adapter
UTY-TTRXZ1	24V Thermostat Interface



This system combination is Energy Star qualified



+App available in Apple® App Store and Google® Play Store.

Gross Weight Ib (kg)

Due to continuous product improvements, specifications are subject to change without notice. Please log in to the Fujitsu Portal for the most up-to-date documentation https://connect.fujitsugeneral.com

10/30/2022 https://connect.fujitsugeneral.com
Fujitsu General America, Inc. • 340 Changebrige Rd, Pine Brook, NJ 07058 • Toll Free: (888) 888-3424 • www.fujitsugeneral.com

3,100-12,000

3,100-22,000

Ø3/8 (Ø9.52)

11 × 38-9/16 × 9-7/16 (280 × 980 × 240)

12-11/16 × 42-7/16 × 13-5/8 (322 × 1,078 × 346)

24-7/8 × 31-7/16 × 11-7/16 (632 × 799 × 290)

27-1/4 × 37 × 14-3/4 (692 × 940 × 375)

12000

Flare Ø1/4 (Ø6.35)

49 (15)

16 (5)

66 (20)

49 (15)

29 (13)

37 (17)

86 (39)

95 (43)





FUJITSU

Inverter Driven Heat Pump

9,000 BTU Single Zone High SEER Wall Mounted

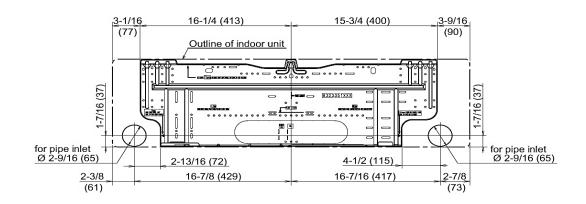
FAN DATA				
		HIGH	- CFM (m3/h)	542 (920)
	Cooling	MED		406 (690)
	Cooling	LOW		312 (530)
Indoor Unit Airflow rate		QUIET		206 (350)
illuoor offic Alfilow rate	Heating	HIGH		542 (920)
		MED		406 (690)
		LOW		312 (530)
		QUIET		206 (350)
Outdoor Unit Airflow	Cooling			1,089 (1,850)
rate	Heating			1,089 (1,850)
SOUND PRESSURE				
		HIGH	dB (A)	43
	Cooling	MED		37
		LOW		31
Indoor Unit		QUIET		23
		HIGH		43
	Heating	MED		36
		LOW		31
	a 1:	QUIET		23
Outdoor Unit	Cooling			46
DEEDICEDANT	Heating			47
REFRIGERANT				D/10A
Туре	ш			R410A
Charge	lb oz			2 lb 14 oz
O:I T	g			1300
Oil Type RB68				

ELECTRICAL SPEC	IFICATIONS				
Voltage/Frequency/Phase		208/230 V ~60 Hz			
Available Voltage Range		187–253 V			
Current	Cooling	Rated		2.5	
Cullent	Heating	Rated		3.3	
Maximum Operating Current		Cooling	A	9.4	
		Heating		11.9	
Starting Current				3.3	
MCA				14.4	
Maximum Circuit Breaker				15	
	Cooling	Rated		0.5	
Input Power	Cooling	Min.–Max.	kW	0.11-0.85	
iliput Powei	Heating	Rated	KVV	0.66	
		Min.–Max.		0.17-1.93	
Power Factor	Cooling Heating		%	87	
rowerractor			/0	87	
OTHER					
Moisture Removal		pints/h (L/h)	2.5 (1.2)		
Energy Star				Yes	
	Material		PP+LLDPE		
Drain hose	Tip diameter	in (mm)	Ø17/32 (Ø13.8) (I.D.), Ø5/8 to		
			21/32 (Ø15.8 to 16.7) (O.D.)		
	Cooling	°F (°C)	64 to 90 (18 to 32)		
Operation Range		%RH	80 or less		
	Heating	°F (°C)	60 to 86 (16 to 30)		

DIMENSIONS:

Units: In. (mm)

Wall Bracket Data:

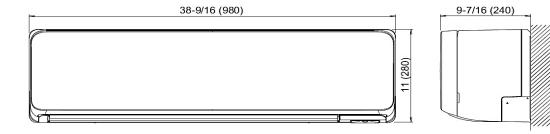


Inverter Driven Heat Pump

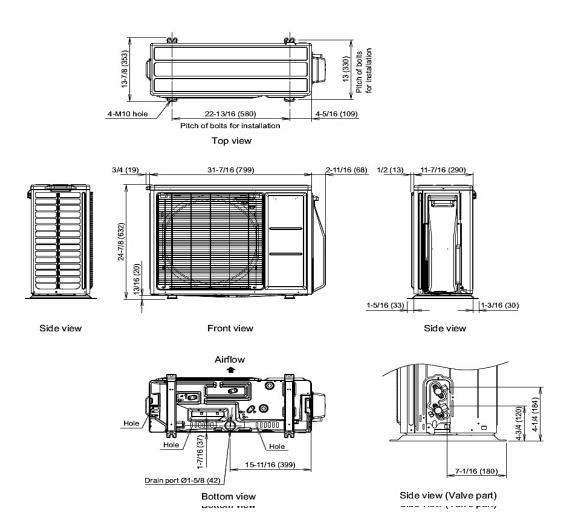
9,000 BTU Single Zone High SEER Wall Mounted

DIMENSIONS Units: In. (mm)

Indoor Unit



Outdoor Unit



The Fujitsu logo is a worldwide trademark of Fujitsu General Limited. The Airstage logo and name is a worldwide trademark of Fujitsu General Limited and is a registered trademark in Japan, the USA and other countries or areas. Copyright 2022 Fujitsu General America, Inc. Fujitsu's products are subject to continuous improvements. Fujitsu reserves the right to modify product design, specifications and information in this brochure without notice and without incurring any obligations.

Note: Specifications are based on the following conditions: Cooling: Indoor temperature of 95°F (26.7°C) DB/67°F (19.4°C) WB, and outdoor temperature of 95°F (35°C) DB/75°F (23.9°C) WB. Heating: Indoor temperature of 70°F (21.1°C) DB/60°F (15.6°C) WB, and outdoor temperature of 47°F (8.3°C) DB/43°F (6.1°C) WB. Pipe length: 25ft. (7.5m), Height difference: 0ft. (0m) (Outdoor unit – indoor unit).